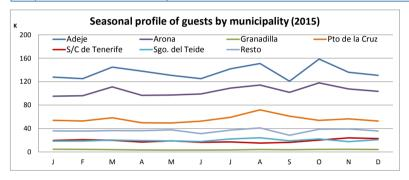
Tourist profile by municipality Tenerife (2015)

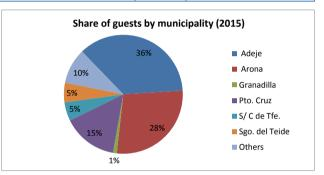


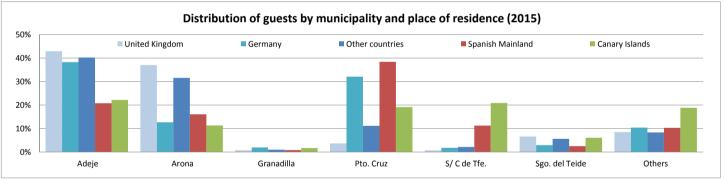
GUESTS IN ACCOMMODATION

		Municipality of stay							Accommodation type	
Place of residence:	Adeje	Arona	Granadilla	Pto. Cruz	S/ C de Tfe.	Sgo. del Teide	Others	Tenerife	Hotel	Apartment
Abroad	1,424,504	1,116,861	35,075	393,985	75,658	198,496	295,070	3,539,649	2,506,109	1,033,540
- United Kingdom	641,337	553,225	10,768	54,388	10,135	98,604	126,142	1,494,599	1,002,416	492,183
- Germany	214,139	70,816	10,861	179,519	9,975	16,421	58,082	559,813	465,120	94,693
Spanish Mainland	101,706	78,710	3,985	188,203	55,009	12,233	50,345	490,191	408,658	60,776
Canary Islands	103,870	53,026	7,862	89,669	97,824	28,427	88,251	468,929	362,173	106,756
Total	1,630,080	1,248,597	46,922	671,857	228,491	239,156	433,666	4,498,769	3,276,940	1,201,072

		Municipality of stay (%)							Accommodati	on type (%)
Place of residence:	Adeje	Arona	Granadilla	Pto. Cruz	S/ C de Tfe.	Sgo. del Teide	Others	Tenerife	Hotel	Apartment
Abroad	40.2%	31.6%	1.0%	11.1%	2.1%	5.6%	8.3%	100%	70.8%	29.2%
- United Kingdom	42.9%	37.0%	0.7%	3.6%	0.7%	6.6%	8.4%	100%	67.1%	32.9%
- Germany	38.3%	12.6%	1.9%	32.1%	1.8%	2.9%	10.4%	100%	83.1%	16.9%
Spanish Mainland	20.7%	16.1%	0.8%	38.4%	11.2%	2.5%	10.3%	100%	83.4%	12.4%
Canary Islands	22.2%	11.3%	1.7%	19.1%	20.9%	6.1%	18.8%	100%	77.2%	22.8%







Other indicators

				Municipality	of stay (%)				Accommodat	ion type (%)
	Adeje	Arona	Granadilla	Pto. Cruz	S/ C de Tfe.	Sgo. del Teide	Resto	Tenerife	Hotel	Apartment
Bednights										·
Abroad	12,499,602	9,782,509	206,494	3,510,202	228,759	1,810,185	2,303,975	30,341,726	20,524,727	9,816,999
- United Kingdom	5,533,711	4,770,378	72,720	430,695	42,819	960,081	1,056,274	12,866,678	8,040,069	4,826,609
- Germany	2,013,536	674,841	72,720	1,895,456	35,467	137,447	503,907	5,339,561	4,264,446	1,075,115
Spanish Mainland	562,489	398,950	11,810	1,154,691	127,687	83,725	280,686	2,760,197	2,178,880	441,158
Canary Islands	417,764	224,647	17,177	277,116	182,234	120,383	243,756	1,483,077	1,069,013	414,064
Total	13,479,855	10,406,106	235,481	4,942,009	538,680	2,014,293	2,828,417	34,585,000	23,772,620	10,672,221
Lenght of stay										
Abroad	8.8	8.8	5.9	8.9	3.0	9.1	7.8	8.6	8.2	9.5
- United Kingdom	8.6	8.6	6.8	7.9	4.2	9.7	8.4	8.6	8.0	9.8
- Germany	9.4	9.5	7.3	10.6	3.6	8.4	8.7	9.5	9.2	11.4
Spanish Mainland	4.8	4.7	2.5	5.2	2.0	5.0	3.8	4.3	4.2	4.5
Canary Islands	4.0	4.2	2.2	3.1	1.9	4.2	2.8	3.2	3.0	3.9
Total	8.3	8.3	5.0	7.4	2.4	8.4	6.5	7.7	7.3	8.7
ADR (€)	85.0	73.9	54.2	45.5	59.5	76.6	87.0	74.2	83.9	48.5
RevPar (€)	71.0	60.2	35.7	32.1	40.0	60.5	61.0	58.3	67.5	35.8
Bed-space ocuppancy rate (%)	72.6	68.1	54.1	63.2	54.8	75.7	62.1	68.5	80.5	58.4
Occupancy rate per room/apartment (%)	83.5	81.4	65.8	70.7	67.3	79.0	70.1	78.5	74.2	73.7

 $Sources: Encuestas \ de \ alojamiento \ tur\'istico \ hotelero \ y \ extrahotelero \ (ISTAC).$

Tourist profile by municipality Tenerife (2015)



Profile of tourist visiting Tenerife by municipality of stay

Where are they from?

Tourists (> 16 years old)	Adeje	Arona	Pto Cruz	Santa Cruz	Sgo Teide
United Kingdom	689,643	608,176	65,116	57,607	113,273
Germany	233,799	74,256	171,562	12,382	24,035
Spanish Mainland	130,217	87,286	183,378	62,135	12,609
Others	603,930	512,940	158,125	33,606	87,120
Share by place of residence (%)	Adeje	Arona	Pto Cruz	Santa Cruz	Sgo Teide
United Kingdom	39.1%	34.4%	3.7%	3.3%	6.4%
Germany	38.4%	12.2%	28.2%	2.0%	3.9%
Spanish Mainland	22.7%	15.2%	31.9%	10.8%	2.2%
Others	38.5%	32.7%	10.1%	2.1%	5.6%

How much do they spend?

	Adeje	Arona	Pto Cruz	Santa Cruz	Sgo Teide
Tourist arrivals (> 16 years old)	1,657,589	1,282,659	578,181	165,730	237,036
Average daily expenditure (€)	147.16	137.29	127.27	145.91	121.42
. in their place of residence	106.45	92.41	87.59	96.14	89.67
. in the Canary Islands	40.70	44.88	39.68	49.77	31.75
Average lenght of stay	8.99	9.45	8.94	8.28	9.32
Turnover per tourist (€)	1,218	1,149	1,025	945	1,038
Total turnover (> 16 years old) (€m)	2,020	1,474	593	157	246
Share of total turnover	39.4%	28.7%	11.6%	3.1%	4.8%
Share of total tourists	36.7%	28.4%	12.8%	3.7%	5.2%

What is their main reason for coming?

Trip reasons	Adeje	Arona	Pto Cruz	Santa Cruz	Sgo Teide
Holidays	97.5%	96.6%	95.6%	73.1%	97.0%
Professional or family reasons	2.2%	2.8%	3.7%	24.2%	2.7%
Other reason	0.4%	0.6%	0.7%	2.7%	0.3%

What did motivate them to come?

	Adeje	Arona	Pto Cruz	Santa Cruz	Sgo Teide
Previous visits to the Canary Islands	63.0%	66.5%	49.6%	47.9%	56.3%
Recommendation by friends or relatives	36.2%	40.5%	38.3%	32.9%	36.6%
Tour Operator's brochure or catalogue	7.3%	5.9%	5.7%	8.7%	10.8%
Recommendation by Travel Agent	10.7%	6.6%	10.0%	3.1%	6.8%
Internet	21.0%	19.4%	29.7%	18.3%	28.1%
Others	8.3%	8.2%	17.3%	28.3%	10.7%

^{*} Multi-choise question

Why do they choose Fuerteventura?

	Adeje	Arona	Pto Cruz	Santa Cruz	Sgo Teide
Climate/sun	92.4%	91.2%	82.7%	62.9%	92.5%
Tranquillity/rest/relaxation	33.8%	31.0%	30.9%	20.0%	35.6%
Beaches	27.0%	28.9%	18.3%	21.2%	18.4%
Scenery	22.9%	18.9%	47.4%	29.5%	31.2%
Visiting new places	13.0%	11.9%	25.4%	20.4%	16.9%
Price	13.3%	15.2%	12.1%	11.0%	16.4%
Ease of travel	8.7%	8.6%	3.9%	6.6%	9.4%
Suitable destination for children	9.0%	8.9%	4.5%	1.3%	12.1%
Culture	7.7%	7.5%	18.4%	12.5%	10.0%
Quality of the environment	7.1%	6.8%	7.9%	6.4%	6.2%
Security	8.3%	6.2%	5.5%	3.7%	9.8%
Sports	4.1%	3.5%	2.4%	3.7%	3.1%
Others	23.5%	29.9%	16.8%	35.4%	13.5%

^{*} Multi-choise question

How do they book?

	Adeje	Arona	Pto Cruz	Santa Cruz	Sgo Teide
Flight booking					
Tour Operator	47.9%	47.5%	36.7%	34.0%	55.1%
Airline	23.0%	27.4%	20.7%	37.5%	24.0%
Travel agency (High street)	20.5%	15.3%	25.5%	15.4%	12.1%
Online Travel Agency (OTA)	8.6%	9.8%	17.1%	13.1%	8.7%
Accommodation booking					
Tour Operator	47.6%	49.7%	37.7%	34.2%	54.2%
Accommodation	14.9%	17.4%	11.3%	20.4%	13.8%
Travel agency (High street)	24.7%	18.8%	28.0%	19.4%	15.2%
Online Travel Agency (OTA)	12.9%	14.1%	23.0%	26.0%	16.7%

What do they book at their place of residence?

	Adeje	Arona	Pto Cruz	Santa Cruz	Sgo Teide
Flight only	9.0%	12.9%	8.0%	33.2%	10.4%
Flight & accommodation (room or	22.0%	33.7%	16.5%	17.2%	25.6%
Flight & accommodation (B&B)	8.6%	8.7%	11.9%	12.6%	3.7%
Flight & accommodation (half boa	20.9%	18.0%	33.5%	7.8%	11.6%
Flight & accommodation (full boar	4.5%	3.4%	7.2%	10.8%	3.8%
Flight & accommodation (all inclus	34.5%	22.6%	22.5%	17.6%	44.3%
% Tourists using low-cost airlines	45.3%	53.1%	42.6%	52.9%	41.7%
Other expenses in their place of re	Adeje	Arona	Pto Cruz	Santa Cruz	Sgo Teide
Tourists who did not spend anythi	77.9%	81.7%	69.4%	63.2%	72.8%
Tourists who did spend	22.1%	18.3%	30.6%	36.8%	27.2%
- Excursions	29.1%	29.5%	31.7%	17.6%	23.5%
- Car rental	46.5%	37.5%	65.6%	37.0%	49.1%
- Other expenses	31.1%	36.1%	25.4%	45.3%	26.8%

^{*} Multi-choise question

Where do they stay?

	Adeje	Arona	Pto Cruz	Santa Cruz	Sgo Teide
Type of accommodation					
German market	100%	100%	100%	100%	100%
- Hotel	83.1%	69.4%	80.9%	33.9%	68.3%
- Apartment	14.2%	20.8%	14.1%	13.7%	22.2%
- Other type of accommodation	2.7%	9.8%	5.0%	52.4%	9.6%
Spanish Mainland market	100%	100%	100%	100%	100%
- Hotel	74.8%	61.5%	77.6%	55.6%	52.4%
- Apartment	15.5%	25.8%	19.9%	2.4%	38.3%
- Other type of accommodation	9.7%	12.7%	2.5%	42.0%	9.4%
British market	100%	100%	100%	100%	100%
- Hotel	66.3%	43.1%	71.9%	15.8%	53.8%
- Apartment	26.4%	47.0%	18.6%	3.3%	35.0%
- Other type of accommodation	7.3%	9.8%	9.5%	80.9%	11.1%
Other markets	100%	100%	100%	100%	100%
- Hotel	74.5%	49.8%	70.7%	67.5%	66.4%
- Apartment	19.9%	40.7%	24.0%	11.0%	29.5%
- Other type of accommodation	5.6%	9.5%	5.3%	21.5%	4.1%
Lenght of stay by type of accommo	dation				
Hotel	8.5	8.3	8.3	6.3	8.6
Apartment	10.3	9.7	10.8	9.8	9.8
Others	10.6	14.1	11.9	9.8	12.5

Tourist profile by municipality Tenerife (2015)



How many islands did they visit in this trip?

Number of islands	Adeje	Arona	Pto Cruz	Santa Cruz	Sgo Teide
One island	91.7%	91.9%	88.9%	67.3%	91.9%
Two islands	6.4%	6.3%	8.3%	8.7%	7.9%
Three or more islands	1.8%	1.8%	2.8%	24.1%	0.2%

Who are they?

	Adeje	Arona	Pto Cruz	Santa Cruz	Sgo Teide
Gender					
Percentage of men	48.6%	46.8%	50.5%	54.1%	47.1%
Percentage of women	51.4%	53.2%	49.5%	45.9%	52.9%
Age range					
16-44 years old	57.1%	56.6%	57.3%	62.9%	58.4%
Over 44 yeras old	42.9%	43.4%	42.7%	37.1%	41.6%
Occupation					
Active	82.2%	80.7%	77.6%	81.9%	86.4%
Inactive	17.8%	19.3%	22.4%	18.1%	13.6%
Annual household income level					
€12,000 - €48,000	53.1%	59.8%	66.2%	63.8%	48.9%
More than €48,000	46.9%	40.2%	33.8%	36.2%	51.1%

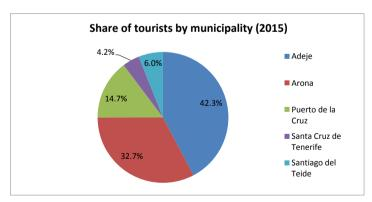
Who do they come with?

	Adeje	Arona	Pto Cruz	Santa Cruz	Sgo Teide
Partner	70.8%	67.2%	71.8%	53.6%	73.9%
Children	28.1%	24.6%	19.8%	11.9%	34.1%
Other relatives	13.5%	13.4%	8.6%	9.2%	11.7%
Others	8.1%	11.7%	8.4%	8.5%	5.6%
With children (< 13 year old)	22.4%	18.7%	14.5%	8.8%	28.1%

^{*} Multi-choise question

How do they rate the destination?

Impression of their stay	Adeje	Arona	Pto Cruz	Santa Cruz	Sgo Teide
Good or very good (% tourists)	93.9%	93.2%	90.9%	94.5%	92.1%



How do they rate the following features and services?

(Scale 1 - 10)	Adeje	Arona	Pto Cruz	Santa Cruz	Sgo Teide
Accommodation	8.1	7.9	7.4	8.4	8.1
Quality of accommodation	8.1	7.9	7.4	8.3	8.2
Treatment at accommodation	8.4	8.3	8.0	8.7	8.4
Quality of the food	7.7	7.5	6.9	8.2	7.7
Environmental	8.2	8.2	8.0	8.2	8.3
Climate	8.6	8.5	7.8	7.9	8.6
Bathing areas	8.1	8.1	7.2	7.7	8.0
Tranquility	8.4	8.4	8.9	8.8	8.8
Cleanliness	8.2	8.2	8.2	8.4	8.4
Quality of the environment	7.9	7.8	7.9	8.2	8.1
Scenery	8.2	8.0	7.9	7.8	8.2
Restaurants	8.0	8.0	7.8	8.0	7.9
Quality of restaurants	7.9	8.0	7.6	7.9	7.8
Treatment from restaurant sta	7.7	7.7	7.5	7.9	7.5
Prices	8.3	8.3	8.2	8.2	8.3
Local food and drink	7.9	7.9	7.8	8.0	8.0
Leisure activities	7.9	7.9	7.6	7.7	7.7
Cultural activities	7.6	7.6	7.6	7.9	7.6
Sporting activities	7.9	7.9	7.5	7.8	7.7
Health-related activities, welln	7.3	7.3	6.6	6.7	7.0
Organized excursions	8.5	8.5	8.5	7.9	8.4
Recreational facilities for childr	7.9	7.9	7.3	7.7	7.3
Theme parks	8.1	8.0	7.9	7.6	8.0
Golf	7.7	7.8	7.3	7.5	7.6
Nightlife, fun	7.8	7.7	7.4	7.7	7.7
Services and infrastructures	8.0	8.1	7.9	8.0	7.9
Bus services	7.9	7.9	7.8	7.7	7.7
Hospitality	8.3	8.4	8.2	8.0	8.1
Security	8.0	7.9	8.0	7.8	8.3
Taxi services	8.3	8.2	8.2	8.3	8.3
State of roads	7.6	7.7	7.3	7.7	7.6
Car rental	7.7	7.8	7.6	7.8	7.2
Quality and variety of shops	8.5	8.5	8.6	8.7	8.4
Total	8.06	8.01	7.81	8.05	8.04

How many are loyal to the destination?

	Adeje	Arona	Pto Cruz	Santa Cruz	Sgo Teide
Repeat tourists	74.5%	78.1%	60.4%	73.9%	68.7%
- Germany	75.9%	71.0%	63.3%	78.3%	68.0%
- Spanish Mainland	76.5%	81.8%	62.9%	80.8%	77.4%
- United Kingdom	83.6%	83.9%	67.2%	79.9%	75.7%
- Others	63.1%	71.5%	51.5%	49.7%	58.3%
In love (at least 10 previous vis	34.0%	37.7%	19.7%	31.2%	28.8%
- Germany	28.8%	32.3%	23.4%	31.8%	27.9%
- Spanish Mainland	31.4%	36.4%	17.5%	38.4%	24.3%
- United Kingdom	44.5%	42.7%	23.5%	32.5%	37.9%
- Others	24.6%	32.9%	16.8%	15.3%	17.5%

