

#### How many are they and how much do they spend?



1,785,305

Canary Islands
14,617,383
12,832,078
6,128,916
6,703,162
47.8%

#### NUMBER OF TOURISTS BY ISLAND OF STAY

- % tourists who book holiday package

Children <= 15 years old (FRONTUR - EGT)

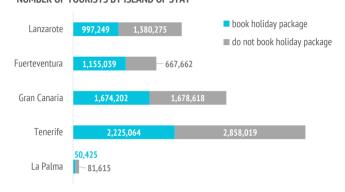
TOURISTS

Tourist arrivals (FRONTUR)

- book holiday package

Tourist arrivals > 15 years old (EGT)

- do not book holiday package



Expenditure per tourist (€)	1,314
- book holiday package	1,492
- holiday package	1,236
- others	256
- do not book holiday package	1,152
- flight	311
- accommodation	405
- others	436
Average lenght of stay	9.24
- book holiday package	8.45
- do not book holiday package	9.96
Average daily expenditure (€)	160.5
- book holiday package	186.1
- do not book holiday package	137.1
Total turnover (> 15 years old) (€m)	16,863
- book holiday package	9,143
- do not book holiday package	7,720

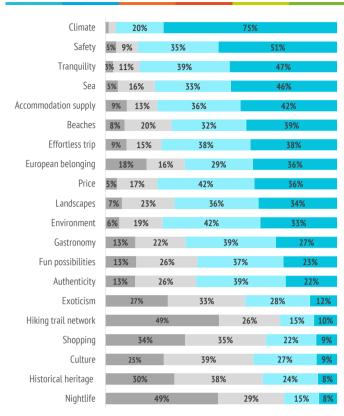
### Where did they spend their main holiday last year?\*

	Canary Islands
Didn't have holidays	31.7%
Canary Islands	20.4%
Other destination	48.0%

### What other destinations do they consider for this trip?\*

	Canary Islands
None	28.3%
Canary Islands (other island)	24.6%
Other destination	47.1%
*Percentage of valid answers	

# Importance of each factor in the destination choice



Each aspect is rated individually ("Not important", "Somewhat important", "Quite important", "Very important")

■ Not important ■ Somewhat important ■ Quite important ■ Very important

# What is the main motivation for their holidays?



		Canary Islands
Rest		51.1%
Enjoy family time		16.1%
Have fun		8.5%
Explore the destination		20.3%
Practice their hobbies		1.9%
Other reasons		2.1%
REST 51.1%	EXPLORE 20.3%	16.1%

## How far in advance do they book their trip?



	Canary Islands
The same day	0.7%
Between 1 and 30 days	27.8%
Between 1 and 2 months	25.3%
Between 3 and 6 months	28.8%
More than 6 months	17.4%



# What channels did they use to get information about the trip?

	Conomitalondo
	Canary Islands
Previous visits to the Canary Islands	49.8%
Friends or relatives	30.4%
Internet or social media	54.2%
Mass Media	2.0%
Travel guides and magazines	7.0%
Travel Blogs or Forums	6.9%
Travel TV Channels	0.8%
Tour Operator or Travel Agency	20.7%
Public administrations or similar	1.3%
Others	3.2%

<sup>\*</sup> Multi-choise question

# With whom did they book their flight and accommodation?

	Canary Islands
Flight	
- Directly with the airline	50.0%
- Tour Operator or Travel Agency	50.0%
Accommodation	
- Directly with the accommodation	36.6%
- Tour Operator or Travel Agency	63.4%

Where do	they	stay?
----------	------	-------

	Canary Islands
1-2-3* Hotel	10.9%
4* Hotel	39.0%
5* Hotel / 5* Luxury Hotel	10.5%
Aparthotel / Tourist Villa	15.6%
House/room rented in a private dwelling	7.2%
Private accommodation (1)	8.7%
Others (Cottage, cruise, camping,)	8.1%







# What do they book?

	Canary Islands
Room only	28.5%
Bed and Breakfast	13.9%
Half board	19.1%
Full board	3.5%
All inclusive	34.9%

34.9% of tourists book all inclusive.

0+	hor	exp	00	
UL	ner	EXD	en	262

	Canarias
Restaurants or cafes	66.4%
Supermarkets	55.9%
Car rental	32.0%
Organized excursions	23.6%
Taxi, transfer, chauffeur service	51.8%
Theme Parks	10.9%
Sport activities	7.9%
Museums	5.2%
Flights between islands	5.0%

### **Activities in the Canary Islands**

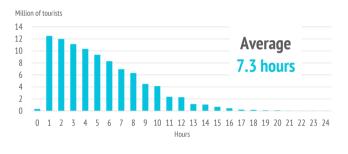
Ħ

101

六十

Outdoor time per day	Canary Islands
0 hours	2.5%
1 - 2 hours	10.7%
3 - 6 hours	32.7%
7 - 12 hours	45.1%
More than 12 hours	9.0%

#### TOURISTS BY HOURS A DAY OUT OF THE ACCOMMODATION



Activities in the Canary Islands	Canary Islands
Walk, wander	73.8%
Beach	71.3%
Swimming pool, hotel facilities	61.1%
Explore the island on their own	48.7%
Taste Canarian gastronomy	27.0%
Hiking	18.5%
Organized excursions	17.4%
Nightlife / concerts / shows	15.3%
Theme parks	14.4%
Sea excursions / whale watching	12.7%
Wineries / markets / popular festivals	10.6%
Swim	10.1%
Museums / exhibitions	10.0%
Other Nature Activities	8.1%
Running	5.9%
Beauty and health treatments	5.9%
Practice other sports	4.7%
Astronomical observation	3.7%
Cycling / Mountain bike	3.3%
Surf	3.1%
Scuba Diving	3.0%
Golf	2.1%
Windsurf / Kitesurf	1.2%
* Multi-choise question	

Multi-choise question

# PROFILE OF TOURIST VISITING THE CANARY ISLANDS 2022



#### Which island do they choose?

One island

Two islands

Three or more islands

Sustainable destination



•À

92.6%

6.3%

1.1%

**Canary Islands** 

Tourists (> 15 years old)	Canary Islands
Lanzarote	2,377,525
Fuerteventura	1,822,701
Gran Canaria	3,352,820
Tenerife	5,083,082
La Palma	132,040
El Hierro/La Gomera	38,844

#### How many islands do they visit during their trip?

When booking a trip, do they tend to choose the most sustainable options?

■ No

■ Yes, even if it means some incovenience (price, time, hassle, etc) Yes, but only if it is not inconvenient

	Υ
La Palma 1%	Lanzarote 19%
Tenerife 40% Gran Canaria	uerteventura 14%
EL Hierro/La Gomera 0.3%	

Satisfact	tion (scale 0-10)
Average	rating

Lived up to expectations

How do they rate the Canary Islands?

**Canary Islands** 8.85 **Experience in the Canary Islands Canary Islands** Worse or much worse than expected 2.8%

Better or much better than expected 2

Future intentions (scale 1-10)	Canary Islands
Return to the Canary Islands	8.82
Recommend visiting the Canary Islands	9.06



Experience in the

Canary Islands



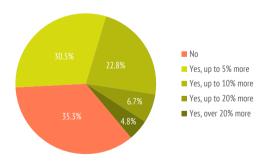
53.5%

43.7%

Return to the Canary Islands

Recommend visiting the Canary Islands

# Would they be willing to spend more on travel to reduce their carbon footprint?



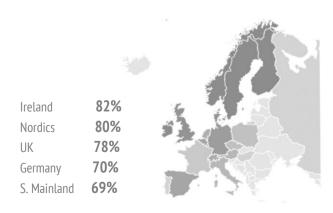
Perception during their stay*	Canary Islands
Quality of life on the island	8.08
Tolerance towards tourism	8.58
Cleanliness of the island	8.30
Air quality	8.49
Rational water consumption	7.46
Energy saving	6.93
Use of renewable energy	7.03
Recycling	7.14
Easy to get around by public transport	7.36
Overcrowding in tourist areas	6.65
Supply of local products	7.14
* Scale 0 - 10 (0 = Not important and 10 = Very important)	

# How many are loyal to the Canary Islands?

•

	Canary Islands
Repeat tourists	70.1%
Repeat tourists (last 5 years)	62.7%
Repeat tourists (last 5 years) (5 or more visits)	13.2%
At least 10 previous visits	19.1%

**TOP 5: % REPEAT TOURISTS BY MARKETS** 



# PROFILE OF TOURIST VISITING THE CANARY ISLANDS

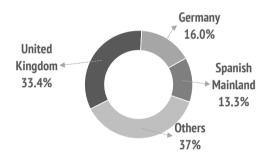
# 2022



# Where are they from?



	%	Absolute
United Kingdom	33.4%	4,287,369
Germany	16.0%	2,054,670
Spanish Mainland	13.3%	1,712,752
France	5.4%	691,181
Netherlands	4.5%	576,741
Italy	4.3%	549,341
Ireland	3.8%	484,590
Belgium	2.9%	370,398
Norway	2.3%	295,928
Denmark	2.3%	290,035
Sweden	2.1%	267,433
Poland	1.9%	249,186
Finland	1.1%	145,210
Switzerland	1.1%	134,911
Austria	1.0%	122,141
Czech Republic	0.8%	102,740
Others	3.9%	497,451



14/1	-1 -	41	come		2
M/DO	$\alpha$	THOU	come	WITH	•

<del>iiii:</del>


	Canary Islands
Unaccompanied	10.0%
Only with partner	46.1%
, ,	40.1%
Only with children (under the age of 13)	1127
Partner + children (under the age of 13)	7.3%
Other relatives	9.9%
Friends	7.3%
Work colleagues	0.6%
Organized trip	0.3%
Other combinations (1)	13.7%
(1) Different situations have been isolated	
Tourists with children	18.0%
- Between 0 and 2 years old	1.3%
- Between 3 and 12 years old	15.5%
- Between 0 -2 and 3-12 years old	1.2%
Tourists without children	82.0%
Group composition:	
- 1 person	12.6%
- 2 people	53.9%
- 3 people	12.1%
- 4 or 5 people	17.3%
- 6 or more people	4.1%
Average group size:	2.60
*People who share the main expenses of the trip	

\*People who share the main expenses of the trip

Source: Encuesta sobre el Gasto Turístico (ISTAC).

Who are they?

Gender         Men       48.4%         Women       51.6%         Age       16.0         Average age (tourist > 15 years old)       16.0         Standard deviation       16.0         Age range (> 15 years old)       10.4%         16 - 24 years old       10.4%         25 - 30 years old       29.4%         46 - 60 years old       27.2%         Over 60 years old       21.5%         Occupation       57.4%         Self-employed       10.8%         Unemployed       1.0%         Business owner       8.3%         Student       4.6%         Retired       16.5%         Unpaid domestic work       0.6%         Others       0.8%         Annual household income level       14.3%         £25,000 - €49,999       34.3%         €50,000 - €74,999       25.4%         More than €74,999       26.0%         Education level         No studies       3.6%         Primary education       1.7%         Secondary education       20.2%         Higher education       74.5%		Canarias
Women       51.6%         Age         Average age (tourist > 15 years old)       45.7         Standard deviation       16.0         Age range (> 15 years old)       10.4%         25 - 30 years old       11.5%         31 - 45 years old       29.4%         46 - 60 years old       27.2%         Over 60 years old       21.5%         Occupation       5         Salaried worker       57.4%         Self-employed       10.8%         Unemployed       1.0%         Business owner       8.3%         Student       4.6%         Retired       16.5%         Unpaid domestic work       0.6%         Others       0.8%         Annual household income level       1         Less than €25,000       14.3%         €50,000 - €74,999       25.4%         More than €74,999       25.4%         More than €74,999       26.0%         Education level       1.7%         Secondary education       20.2%	<u>Gender</u>	
Age         Average age (tourist > 15 years old)       45.7         Standard deviation       16.0         Age range (> 15 years old)       10.4%         25 - 30 years old       11.5%         31 - 45 years old       29.4%         46 - 60 years old       27.2%         Over 60 years old       21.5%         Occupation       57.4%         Self-employed       10.8%         Unemployed       1.0%         Business owner       8.3%         Student       4.6%         Retired       16.5%         Unpaid domestic work       0.6%         Others       0.8%         Annual household income level       14.3%         £25,000 - €49,999       34.3%         €50,000 - €74,999       25.4%         More than €74,999       26.0%         Education level       No studies       3.6%         Primary education       1.7%         Secondary education       20.2%	Men	48.4%
Average age (tourist > 15 years old)       45.7         Standard deviation       16.0         Age range (> 15 years old)       10.4%         25 - 30 years old       11.5%         31 - 45 years old       29.4%         46 - 60 years old       27.2%         Over 60 years old       21.5%         Occupation       57.4%         Self-employed       10.8%         Unemployed       1.0%         Business owner       8.3%         Student       4.6%         Retired       16.5%         Unpaid domestic work       0.6%         Others       0.8%         Annual household income level       14.3%         €25,000 - €49,999       34.3%         €50,000 - €74,999       25.4%         More than €74,999       25.4%         More than €74,999       26.0%         Education level       1.7%         Secondary education       1.7%         Secondary education       20.2%	Women	51.6%
Standard deviation       16.0         Age range (> 15 years old)       10.4%         25 - 30 years old       11.5%         31 - 45 years old       29.4%         46 - 60 years old       27.2%         Over 60 years old       21.5%         Occupation       57.4%         Self-employed       10.8%         Unemployed       1.0%         Business owner       8.3%         Student       4.6%         Retired       16.5%         Unpaid domestic work       0.6%         Others       0.8%         Annual household income level       14.3%         €25,000 - €49,999       34.3%         €50,000 - €74,999       25.4%         More than €74,999       25.4%         More than €74,999       26.0%         Education level       No studies       3.6%         Primary education       1.7%         Secondary education       20.2%	Age	
Age range (> 15 years old)         16 - 24 years old       10.4%         25 - 30 years old       29.4%         46 - 60 years old       27.2%         Over 60 years old       21.5%         Occupation         Salaried worker       57.4%         Self-employed       10.8%         Unemployed       1.0%         Business owner       8.3%         Student       4.6%         Retired       16.5%         Unpaid domestic work       0.6%         Others       0.8%         Annual household income level       14.3%         €25,000 - €49,999       34.3%         €50,000 - €74,999       25.4%         More than €74,999       25.4%         More than €74,999       26.0%         Education level       No studies       3.6%         Primary education       1.7%         Secondary education       20.2%	Average age (tourist > 15 years old)	45.7
16 - 24 years old       10.4%         25 - 30 years old       11.5%         31 - 45 years old       29.4%         46 - 60 years old       27.2%         Over 60 years old       21.5%         Occupation         Salaried worker       57.4%         Self-employed       10.8%         Unemployed       1.0%         Business owner       8.3%         Student       4.6%         Retired       16.5%         Unpaid domestic work       0.6%         Others       0.8%         Annual household income level       1.3%         €25,000 - €49,999       34.3%         €50,000 - €74,999       25.4%         More than €74,999       26.0%         Education level       No studies       3.6%         Primary education       1.7%         Secondary education       20.2%	Standard deviation	16.0
25 - 30 years old 11.5% 31 - 45 years old 29.4% 46 - 60 years old 27.2% Over 60 years old 21.5% Occupation Salaried worker 57.4% Self-employed 10.8% Unemployed 1.0% Business owner 8.3% Student 4.6% Retired 16.5% Unpaid domestic work 0.6% Others 0.8% Annual household income level Less than €25,000 14.3% €25,000 - €49,999 34.3% €25,000 - €74,999 25.4% More than €74,999 26.0% Education level No studies 3.6% Primary education 1.7% Secondary education 20.2%	Age range (> 15 years old)	
31 - 45 years old 29.4% 46 - 60 years old 27.2% Over 60 years old 21.5% Occupation  Salaried worker 57.4% Self-employed 10.8% Unemployed 1.0% Business owner 8.3% Student 4.6% Retired 16.5% Unpaid domestic work 0.6% Others 0.8% Annual household income level Less than €25,000 14.3% €25,000 - €49,999 34.3% €50,000 - €74,999 25.4% More than €74,999 26.0% Education level No studies 3.6% Primary education 1.7% Secondary education 20.2%	16 - 24 years old	10.4%
46 - 60 years old 27.2%  Over 60 years old 21.5%  Occupation  Salaried worker 57.4%  Self-employed 10.8%  Unemployed 1.0%  Business owner 8.3%  Student 4.6%  Retired 16.5%  Unpaid domestic work 0.6%  Others 0.8%  Annual household income level  Less than €25,000 14.3%  €25,000 - €49,999 34.3%  €50,000 - €74,999 25.4%  More than €74,999 26.0%  Education level  No studies 3.6%  Primary education 1.7%  Secondary education 20.2%	25 - 30 years old	11.5%
Over 60 years old       21.5%         Occupation       57.4%         Self-employed       10.8%         Unemployed       1.0%         Business owner       8.3%         Student       4.6%         Retired       16.5%         Unpaid domestic work       0.6%         Others       0.8%         Annual household income level         Less than €25,000       14.3%         €25,000 - €49,999       34.3%         €50,000 - €74,999       25.4%         More than €74,999       26.0%         Education level         No studies       3.6%         Primary education       1.7%         Secondary education       20.2%	31 - 45 years old	29.4%
Occupation       57.4%         Self-employed       10.8%         Unemployed       1.0%         Business owner       8.3%         Student       4.6%         Retired       16.5%         Unpaid domestic work       0.6%         Others       0.8%         Annual household income level       Less than €25,000         Less than €25,000 - €49,999       34.3%         €50,000 - €74,999       25.4%         More than €74,999       26.0%         Education level       No studies         No studies       3.6%         Primary education       1.7%         Secondary education       20.2%	46 - 60 years old	27.2%
Salaried worker       57.4%         Self-employed       10.8%         Unemployed       1.0%         Business owner       8.3%         Student       4.6%         Retired       16.5%         Unpaid domestic work       0.6%         Others       0.8%         Annual household income level       Less than €25,000         Less than €25,000 - €49,999       34.3%         €50,000 - €74,999       25.4%         More than €74,999       26.0%         Education level       No studies         Primary education       1.7%         Secondary education       20.2%	Over 60 years old	21.5%
Self-employed       10.8%         Unemployed       1.0%         Business owner       8.3%         Student       4.6%         Retired       16.5%         Unpaid domestic work       0.6%         Others       0.8%         Annual household income level       25.000         Less than €25,000       14.3%         €25,000 - €49,999       34.3%         €50,000 - €74,999       25.4%         More than €74,999       26.0%         Education level       No studies       3.6%         Primary education       1.7%         Secondary education       20.2%	Occupation	
Unemployed       1.0%         Business owner       8.3%         Student       4.6%         Retired       16.5%         Unpaid domestic work       0.6%         Others       0.8%         Annual household income level         Less than €25,000       14.3%         €25,000 - €49,999       34.3%         €50,000 - €74,999       25.4%         More than €74,999       26.0%         Education level         No studies       3.6%         Primary education       1.7%         Secondary education       20.2%	Salaried worker	57.4%
Business owner       8.3%         Student       4.6%         Retired       16.5%         Unpaid domestic work       0.6%         Others       0.8%         Annual household income level          Less than €25,000       14.3%         €25,000 - €49,999       34.3%         €50,000 - €74,999       25.4%         More than €74,999       26.0%         Education level         No studies       3.6%         Primary education       1.7%         Secondary education       20.2%	Self-employed	10.8%
Student       4.6%         Retired       16.5%         Unpaid domestic work       0.6%         Others       0.8%         Annual household income level          Less than €25,000       14.3%         €25,000 - €49,999       34.3%         €50,000 - €74,999       25.4%         More than €74,999       26.0%         Education level          No studies       3.6%         Primary education       1.7%         Secondary education       20.2%	Unemployed	1.0%
Retired       16.5%         Unpaid domestic work       0.6%         Others       0.8%         Annual household income level       Less than €25,000       14.3%         €25,000 - €49,999       34.3%         €50,000 - €74,999       25.4%         More than €74,999       26.0%         Education level       No studies       3.6%         Primary education       1.7%         Secondary education       20.2%	Business owner	8.3%
Unpaid domestic work       0.6%         Others       0.8%         Annual household income level       Less than €25,000       14.3%         €25,000 - €49,999       34.3%         €50,000 - €74,999       25.4%         More than €74,999       26.0%         Education level       No studies       3.6%         Primary education       1.7%         Secondary education       20.2%	Student	4.6%
Others       0.8%         Annual household income level         Less than €25,000       14.3%         €25,000 - €49,999       34.3%         €50,000 - €74,999       25.4%         More than €74,999       26.0%         Education level         No studies       3.6%         Primary education       1.7%         Secondary education       20.2%	Retired	16.5%
Annual household income level         Less than €25,000       14.3%         €25,000 - €49,999       34.3%         €50,000 - €74,999       25.4%         More than €74,999       26.0%         Education level         No studies       3.6%         Primary education       1.7%         Secondary education       20.2%	Unpaid domestic work	0.6%
Less than €25,000       14.3%         €25,000 - €49,999       34.3%         €50,000 - €74,999       25.4%         More than €74,999       26.0%         Education level       3.6%         Primary education       1.7%         Secondary education       20.2%	Others	0.8%
€25,000 - €49,999 34.3% €50,000 - €74,999 25.4% More than €74,999 26.0% Education level  No studies 3.6% Primary education 1.7% Secondary education 20.2%	Annual household income level	
€50,000 - €74,999 25.4%  More than €74,999 26.0%  Education level  No studies 3.6%  Primary education 1.7%  Secondary education 20.2%	Less than €25,000	14.3%
More than €74,999 26.0%  Education level  No studies 3.6%  Primary education 1.7%  Secondary education 20.2%	€25,000 - €49,999	34.3%
Education levelNo studies3.6%Primary education1.7%Secondary education20.2%	€50,000 - €74,999	25.4%
No studies 3.6% Primary education 1.7% Secondary education 20.2%	More than €74,999	26.0%
Primary education 1.7% Secondary education 20.2%	Education level	
Secondary education 20.2%	No studies	3.6%
	Primary education	1.7%
Higher education 74.5%	Secondary education	20.2%
	Higher education	74.5%



Pictures: Freepik.com