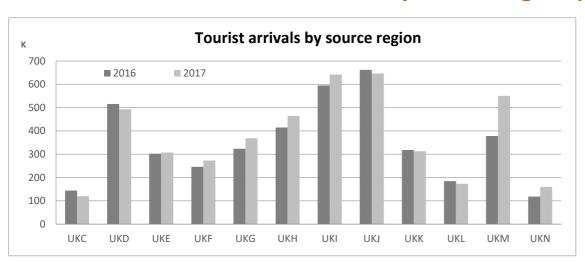
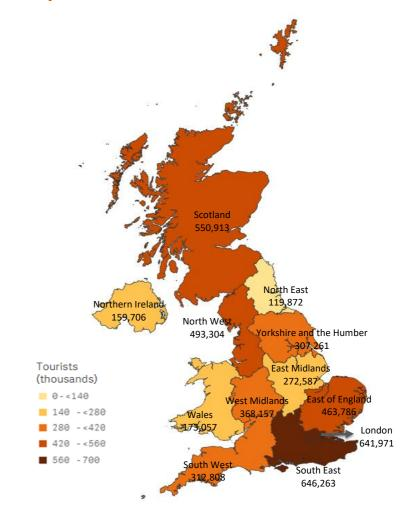


CANARY ISLANDS: tourist arrivals by source region (NUTS1)

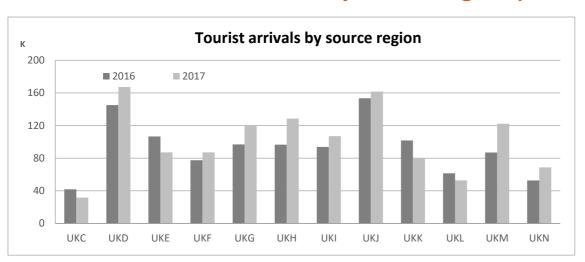


Code	Region (NUTS1)	Main cities	Weight
UKC	North-East	Teesside y Newcastle	2.6%
UKD	North-West	Manchester y Liverpool	10.9%
UKE	Yorkshire and The Humber	Leeds y Sheffield	6.8%
UKF	East Midlands	Nottingham	6.0%
UKG	West Midlands	Birmingham	8.1%
UKH	East of England	Cambridge	10.2%
UKI	London	London	14.2%
UKJ	South-East	Oxford	14.3%
UKK	South-West	Bristol y Bath	6.9%
UKL	Wales	Cardiff	3.8%
UKM	Scotland	Glasgow y Edinburgh	12.2%
UKN	Northern Ireland	Belfast	3.5%
Source: 19	TAC (Encuesta sobre el Gasto Turi	(stica)	

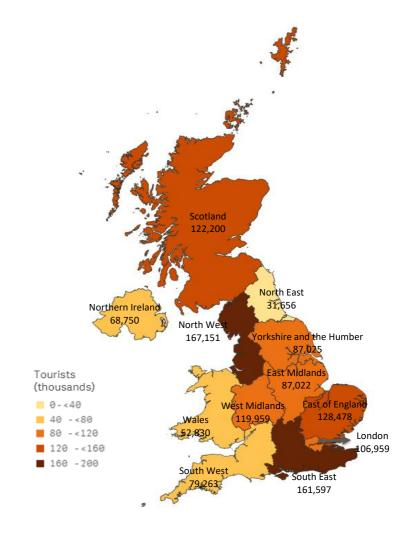




LANZAROTE: tourist arrivals by source region (NUTS1)

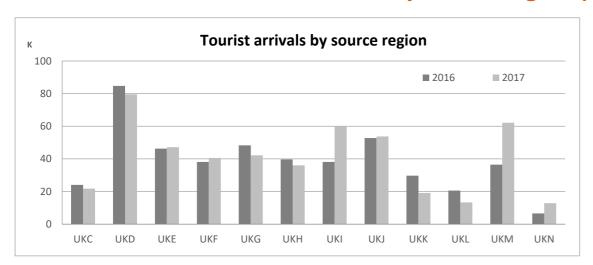


Code	Region (NUTS1)	Main cities	Weight
UKC	North-East	Teesside y Newcastle	2.6%
UKD	North-West	Manchester y Liverpool	13.7%
UKE	Yorkshire and The Humber	Leeds y Sheffield	7.2%
UKF	East Midlands	Nottingham	7.2%
UKG	West Midlands	Birmingham	9.9%
UKH	East of England	Cambridge	10.6%
UKI	London	London	8.8%
UKJ	South-East	Oxford	13.3%
UKK	South-West	Bristol y Bath	6.5%
UKL	Wales	Cardiff	4.3%
UKM	Scotland	Glasgow y Edinburgh	10.0%
UKN	Northern Ireland	Belfast	5.6%
Source: 19	STAC (Encuesta sobre el Gasto Turi	(stico)	

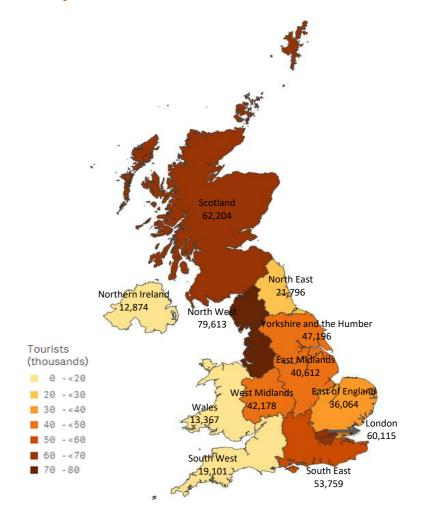




FUERTEVENTURA: tourist arrivals by source region (NUTS1)

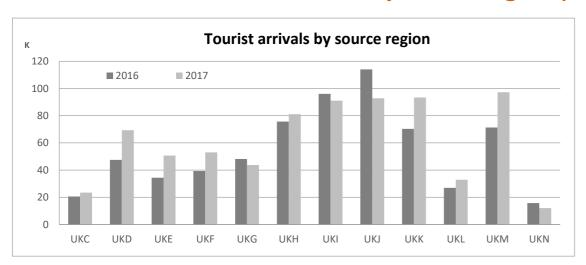


Code	Region (NUTS1)	Main cities	Weight
UKC	North-East	Teesside y Newcastle	4.4%
UKD	North-West	Manchester y Liverpool	16.2%
UKE	Yorkshire and The Humber	Leeds y Sheffield	9.6%
UKF	East Midlands	Nottingham	8.3%
UKG	West Midlands	Birmingham	8.6%
UKH	East of England	Cambridge	7.4%
UKI	London	London	12.3%
UKJ	South-East	Oxford	11.0%
UKK	South-West	Bristol y Bath	3.9%
UKL	Wales	Cardiff	2.7%
UKM	Scotland	Glasgow y Edinburgh	12.7%
UKN	Northern Ireland	Belfast	2.6%

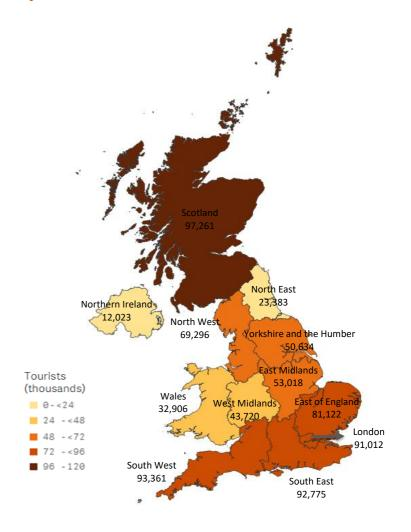




GRAN CANARIA: tourist arrivals by source region (NUTS1)

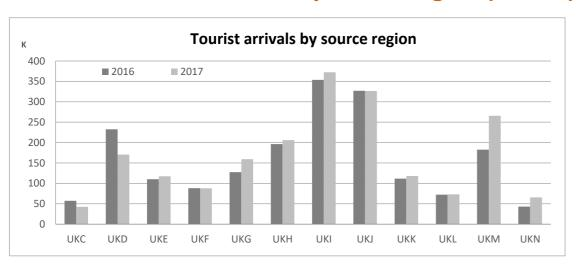


Region (NUTS1)	Main cities	Weight
North-East	Teesside y Newcastle	3.2%
North-West	Manchester y Liverpool	9.3%
Yorkshire and The Humber	Leeds y Sheffield	6.8%
East Midlands	Nottingham	7.1%
West Midlands	Birmingham	5.9%
East of England	Cambridge	10.9%
London	London	12.3%
South-East	Oxford	12.5%
South-West	Bristol y Bath	12.6%
Wales	Cardiff	4.4%
Scotland	Glasgow y Edinburgh	13.1%
Northern Ireland	Belfast	1.6%
	North-East North-West Yorkshire and The Humber East Midlands West Midlands East of England London South-East South-West Wales Scotland Northern Ireland	North-East Teesside y Newcastle North-West Manchester y Liverpool Yorkshire and The Humber Leeds y Sheffield East Midlands Nottingham West Midlands Birmingham East of England Cambridge London London South-East Oxford South-West Bristol y Bath Wales Cardiff Scotland Glasgow y Edinburgh

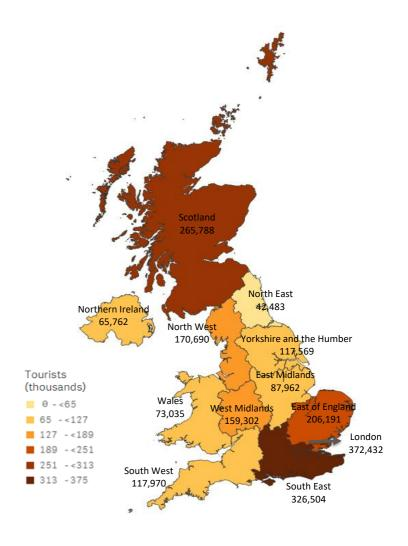




TENERIFE: tourist arrivals by source region (NUTS1)

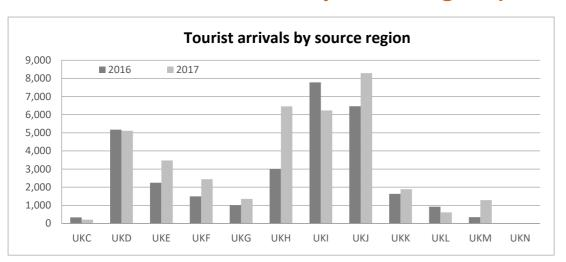


Code	Region (NUTS1)	Main cities	Weight
UKC	North-East	Teesside y Newcastle	2.1%
UKD	North-West	Manchester y Liverpool	8.5%
UKE	Yorkshire and The Humber	Leeds y Sheffield	5.8%
UKF	East Midlands	Nottingham	4.4%
UKG	West Midlands	Birmingham	7.9%
UKH	East of England	Cambridge	10.2%
UKI	London	London	18.4%
UKJ	South-East	Oxford	16.2%
UKK	South-West	Bristol y Bath	5.8%
UKL	Wales	Cardiff	3.6%
UKM	Scotland	Glasgow y Edinburgh	13.2%
UKN	Northern Ireland	Belfast	3.3%
Source: 19	STAC (Encuesta sobre el Gasto Turi	(stica)	





LA PALMA: tourist arrivals by source region (NUTS1)



Code	Region (NUTS1)	Main cities	Weight
UKC	North-East	Teesside y Newcastle	0.6%
UKD	North-West	Manchester y Liverpool	13.7%
UKE	Yorkshire and The Humber	Leeds y Sheffield	9.3%
UKF	East Midlands	Nottingham	6.5%
UKG	West Midlands	Birmingham	3.6%
UKH	East of England	Cambridge	17.3%
UKI	London	London	16.7%
UKJ	South-East	Oxford	22.2%
UKK	South-West	Bristol y Bath	5.1%
UKL	Wales	Cardiff	1.6%
UKM	Scotland	Glasgow y Edinburgh	3.4%
UKN	Northern Ireland	Belfast	0.0%
Source: ISTAC (Encuesta sobre el Gasto Turístico)			

